



# KR 6 R700 HM-SC



#### Technical data

Maximum reach	706.7 mm
Maximum payload	6 kg
Pose repeatability (ISO 9283)	± 0.03 mm
Number of axes	6
Mounting position	Floor; Ceiling; Wall; Desired angle
Footprint	320 mm x 320 mm
Weight	approx. 60 kg

#### Axis data

Motion range	
A1	±166 °
A2 A3 A4 A5	-188 ° / 45 °
A3	-115 ° / 144 °
A4	±185 °
A5	±110 °
A6	±350 °

# Operating conditions

Ambient temperature during operation 0 °C to 35 °C (273 K to 308 K)

#### **Protection rating**

Protection rating (IEC 60529)	IP65 / IP67
Protection rating, in-line wrist (IEC 60529)	IP65 / IP67

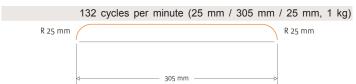
# Controller

Controller	KR C4 compact

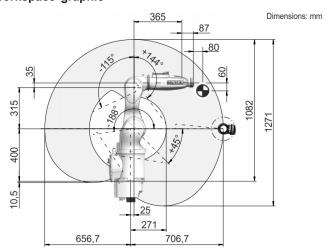
### Teach pendant

Teach pendant	KUKA smartPAD
---------------	---------------

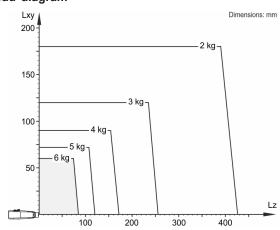
# Cycle time



### Workspace graphic

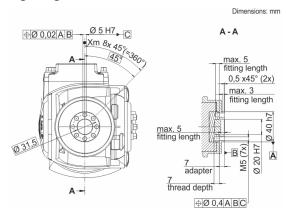


### Payload diagram



The KR 6 R700 HM-SC is designed for a rated payload of 3 kg in order to optimize the dynamic performance of the robot. With reduced load center distances, higher loads up to the maximum payload may be used. The specific load case must be verified using KUKA.Load. For further consultation, please contact KUKA Support.

### Mounting flange



Details provided about the properties and usability of the products are purely for information purposes and do not constitute a guarantee of these characteristics. The extent of goods delivered and services performed is determined by the subject matter of the specific contract. No liability accepted for errors or omissions.

0000-293-595 / V5.1 / 21.09.2018 / en